
Grade & Section:

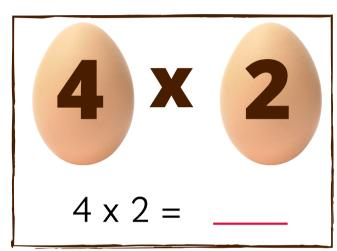
Date:

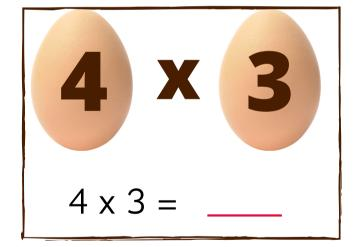


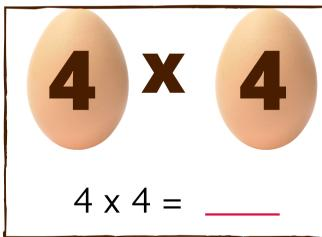
### Multiplication

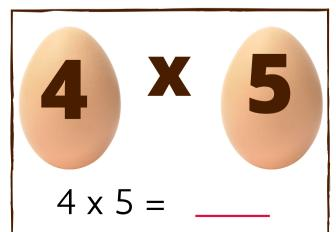
Find the product of the numbers below. Write your answer in the space below each problem.

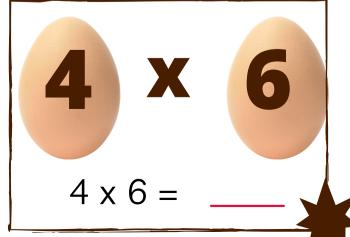










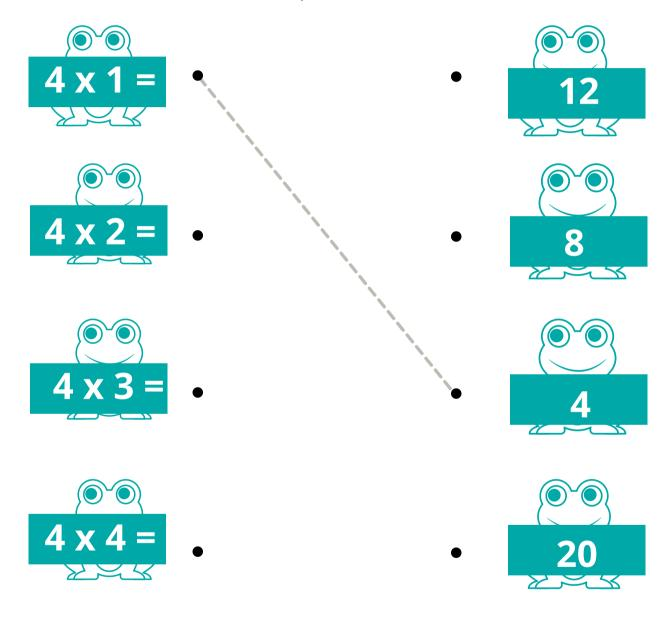




## Matching Multiplication

Date:

Draw a line to match the problems to their answers below.





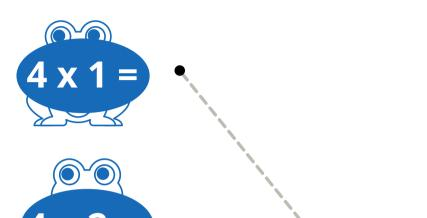





## Matching Multiplication

Date:

Draw a line to match the problems to their answers below.

















Teacher

Date

## Time to do Multiplication!



4

**×1** 

4

**x**3

4

x3

4

x2

4

x5

4

**x6** 

4

×7

4

X8

4

x9

4

×10

4

×11

4

×12

4

×13

4

 $\times 14$ 

1


×15

\_

x16



# Multiplication with fun



Student's Name

Year & Section

#### LET'S MAKE MULTIPLICATION FUN!

Solve the equations and write the correct answers in the bubbles.



## Multiplication

Find the product of the numbers below



Name:

Section:

Date:

Score:

Solve the problems listed below and fill in the correct answer in the spaces provided.

1.



4 X 2

2.





3.







## MULTIPLICATION



HAVE FUN LEARNING HOW TO MULTIPLY

Name

Section

Date

Score

Instructions: Solve the equation and fill in the answer.

CLASS

DATE

SCORE



## Multiplication



#### LET'S MULTIPLY

Solve the multiplication equations and write the correct answers in the circles.

4 x 3	4 x
4 x 5	4 x

